

Southern Lehigh School District Demographic and Life Cost Analysis

Complete reports are on district's Facilities Committee Agendas and Minutes webpage

Elementary School Statistics


	Lower	Hopewell	Liberty Bell	Intermediate	
	Milford			School	
Built & Occupied	1950	1970	1963	2009	
Renovations	1962 & <mark>1991</mark>	None	1999	None	
Acres	20	23	20	32	
Square Footage	39,000	51,600	59,265	140,000	
Current Occupancy	183	305	322	736	
Current Curriculum	242	344	344	950	
Occupancy		011	011	000	
Building's Maximum	242	392	441	1038	
Occupancy	242	332	771	1036	
Building Prints	Support Slide 2A	Support Slide 2B	Support Slide 2C	Support Slide 2D	

Life Cost Analysis

- Barry Isett & Associates, Inc. was selected from 3 firms considered for review of Hopewell and Lower Milford. (Support Slide 3A)
- Goal To identify future costs associated with repair and renovation of Hopewell and Lower Milford.
- Worked directly with an engineer rather than and architect.
- The full report is found on the SLSD website.

http://www.slsd.org/files/filesystem/Hopewell%20Report_isett.pdf

http://www.slsd.org/files/filesystem/Lower%20Milford%20Report_isett.pdf



BARRY ISETT & ASSOCIATES Multidiscipline Engine

1003 Egypt Road Phoentrylle, PA 19460 510 • 935 • 2175 100 W. Broad Street, Suite 2 Hazleton, PA 18201

7 Union Square, 3rd Flo Philipsburg, NJ 08865 908 • 454 • 9500

www.barryisett.com

Lower Milford Capital Needs

Total estimated cost of repairs \$2,681,750

- Roof
- Paving
- Concrete
- Plumbing
- Sewage Treatment
- Kitchen
- ADA (American with Disabilities Act) Upgrades
- Miscellaneous



Life Cost Analysis

Roof

- * New roof in 1991
- * Slope roof replaced flat 1991
- * Drop ceiling added in 1991
- * Asphalt shingles breaking down
- * Many leaks and repairs
- * Replacement is a high priority
- * \$250,000
- Paving
- Concrete
- Plumbing
- Sewage Treatment
- Kitchen
- ADA Upgrades
- Miscellaneous



- Roof
- Paving
 - * Paved 1950 & 1991
 - * 1950 very poor
 - * Slag base
 - * Alligatoring & Cracks * \$320,750
- Concrete
- **Plumbing**
- **Sewage Treatment**
- Kitchen
- ADA Upgrades
- Miscellaneous



- Roof
- Paving
- Concrete
 - * Installed 1991
 - * Cracking expansion and curb
 - * Yearly repairs
 - * Safety concerns from staff
 - * \$25,500
- Plumbing
- Sewage Treatment
- Kitchen
- ADA Upgrades
- Miscellaneous



- Roof
- Paving
- Concrete
- Plumbing
 - * Installed 1950 & 1991
 - * Replaced sewer pipe 2009
 - * Floor drain urinals
 - * Cut holes into walls for repair
 - * Most plumbing has crawl space
 - * ADA compliance-classroom loss
 - * \$145,500
- Sewage Treatment
- Kitchen
- ADA Upgrades
- Miscellaneous



- Roof
- Paving
- Concrete
- Plumbing
- Sewage Treatment
 - * Built in 1991
 - * Fully functional and maintained
 - * Rust and corrosion
 - * \$795,000
- Kitchen
- ADA Upgrades
- Miscellaneous



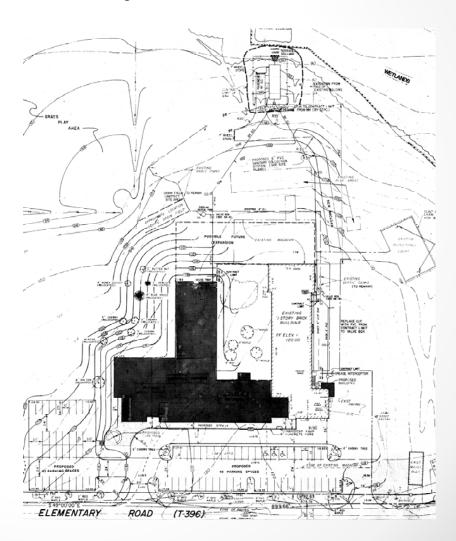
Life Cost Analysis

- Roof
- Paving
- Concrete
- Plumbing
- Sewage Treatment
- Kitchen
 - * Built 1950 & 1991
 - * Very tight working area
 - * Equipment 23 years and older
 - * \$225,000
- ADA Upgrades
- Miscellaneous



• 10

- Roof
- Paving
- Concrete
- Plumbing
- Sewage Treatment
- Kitchen
- ADA Upgrades
 - * Restrooms
 - * Exits
 - * Ramps
 - * \$445,000
- Miscellaneous



- Roof
- Paving
- Concrete
- Plumbing
- Sewage Treatment
- Kitchen
- ADA Upgrades
- Miscellaneous
 - * Masonry pointing and lintels \$77,500
 - * Casework \$68,750
 - * Electrical upgrades \$308,750
 - * Well \$20,000
 - * Total \$475,000



Lower Milford Life/Cost

Summary

- Built 1950 Renovated 1962 & 1991.
- Renovation included new roof structure, drop ceilings and an addition.
- Future expansion will be difficult or impossible.
- Total repair cost \$2,681,750. (Support Slide 13A)

Hopewell Capital Needs

Total estimated cost of repairs may exceed \$12,000,000

- Interdependent Systems
- Asphalt
- Electrical Service
- Plumbing
- HVAC
- Kitchen
- Miscellaneous



Life Cost Analysis


- Interdependent Systems
 - * Electric, Lighting, HVAC Ceiling
 - * HVAC, Roof, Decking
 - * Plumbing, Walls, Floors, ADA
 - * Asphalt, Sidewalks
- Asphalt
- Electrical Service
- Plumbing
- HVAC
- Kitchen
- Miscellaneous



• 15

Life Cost Analysis

- Interdependent Systems
- Asphalt
 - * Paved 1970 with newer section
 - * Slag base
 - * Oil & chipped
 - * Alligatoring & Cracks
 - * \$369,000
- Electrical Service
- Plumbing
- HVAC
- Kitchen
- Miscellaneous




• 16


Hopewell Life Cost Analysis

Interdependent


- SystemsAsphalt
- Electrical Service
 - * Service is outdated
 - * Exceeded useful life
 - * Single 20A circuit to classrooms
 - * \$2,310,000
- Plumbing
- HVAC
- Kitchen
- Miscellaneous



- Interdependent Systems
- Asphalt
- Electrical Service
- Plumbing
 - * All 1970
 - * Many repairs over 10 years
 - * Leaks in walls
 - * Waste pipes under the floor
 - * Restroom Plumbing \$144,500
 - * ADA Restroom \$539,250
- HVAC
- Kitchen
- Miscellaneous



- Interdependent Systems
- Asphalt
- Electrical Service
- Plumbing
- HVAC
 - * Installed 1970
 - * Two Compressor Replacements
 - * Poor Design
 - * Three failures in 12 months
 - * Parts difficult to find and acquire
 - * \$2,536,000
- Kitchen
- Miscellaneous



- Interdependent Systems
- Asphalt
- Electrical Service
- Plumbing
- HVAC
- Kitchen
 - *Walk-in freezer issues
 - *Equipment failing
 - *No air conditioning
 - *Dishwasher replaced 2011
 - *385,000
- Miscellaneous



- Interdependent Systems
- Asphalt
- Electrical Service
- Plumbing
- HVAC
- Kitchen
- Miscellaneous
 - * Generator \$97,000
 - * Fire Protection \$91,000
 - * Cabinets \$43,750
 - * Concrete \$25,500
 - * Total \$257,250



Hopewell Life/Cost

Summary

- All systems are 43 years old. Many have exceeded life expectancy but are functioning well due to upkeep and maintenance.
- Many systems are interdependent on one another.
- Repair will require school closure.
- Total identified repair costs \$7,472,750. (Support Slide 22A)
- Additional renovation costs resulting from roof structure analysis, destructive investigation of floors/walls and full ADA compliance could exceed \$5,000,000. (Support Slide 22B)
- Total costs could exceed \$12,000,000.

Demographic Study

- Dejong-Healy Future Think was selected from 7 firms that were considered. (Support Slide 23A)
- Goal to identify future needs from growth and population shifts.
- Very cautious not to overestimate growth.
- Full Report found on the SLSD website,

http://www.slsd.org/files/filesystem/report_future% 20think%204-10.pdf



FINAL REPORT

Southern Lehigh School District Lehigh County Enrollment Projections April 10, 2013

• 23

Demographic Study

Findings

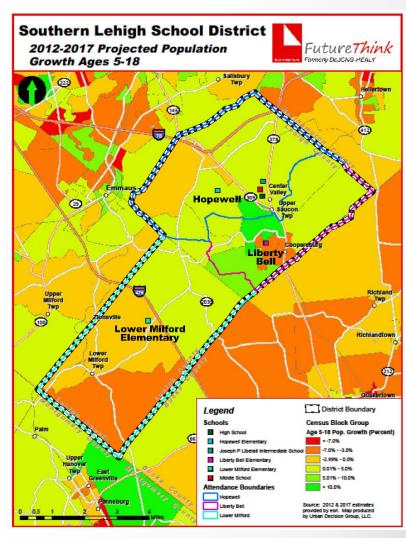
- Between 2003/2004 and 2012 SLSD enrollment increased 5.3%, from 2,958 to 3,115 students.
- Since 2006/2007 Nonpublic enrollment dropped from 522 students to 396 students, a 24% decrease.
- Over the past 10 years Charter School enrollment rose from 26 to 99 students, a 280% increase. Enrollment stabilized and remained nearly flat since 2009/2010.

(Supporting Charts 24A)

Demographic Study

Projections

- An increase population of approximately 4% is projected at the elementary school level over the next 10 years.
- Growth by school boundary not possible because boundaries shift yearly to balance enrollment.
- Greatest growth is anticipated in Upper Saucon Township around Coopersburg Borough.
- A decline in student population is expected south of the turnpike.



• 25

Financial Review

Lower Milford capital costs over 10 years:

\$2,681,750

Hopewell capital costs over 10 years:

\$7,472,750 - \$12,000,000+

New construction costs:

\$285 per square foot

 New 52,000 square foot building with existing demo:

\$14,820,000

Yearly cost of a

\$15,000,000 bond:

\$490,000

Options:

Option & Option C Option C Option E									
Total Capital Cost	\$14 M	\$3.5 M	\$12 M	\$15M	\$17M				
Yearly Bond Costs	\$460K	\$100K	\$400K	\$490K	\$550K				
Operational Cost Savings	No Change	\$600K	\$600K	\$650K	\$50K				
Net Yearly Cost	\$460K	\$500K savings	\$200K	\$160K Savings	\$500K				
K-3 Student Capacity	930	586	688	688*	930*				
Risk of Unplanned Shutdown	High	Low	High	Low	Low				
Future Expansion Options	Possible	No	Possible	Yes	Yes				
Disruption to Educational Programs	High	Medium	Medium	Low	Medium				

^{*}Design efficency of new building may increase occupancy

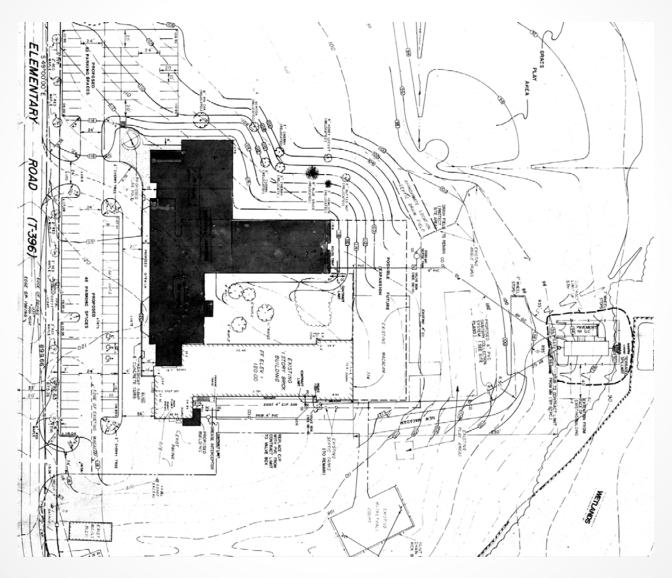
- Option A Execute a 10 year capital plan repairing Hopewell and Lower Milford
- Option B Repair Lower Milford then demolish Hopewell
- Option C Renovate Hopewell then close Lower Milford
- Option D Demolish Hopewell, build a new building and close Lower Milford
- Option E Demolish Hopewell, build a new building and repair Lower Milford

Discussion

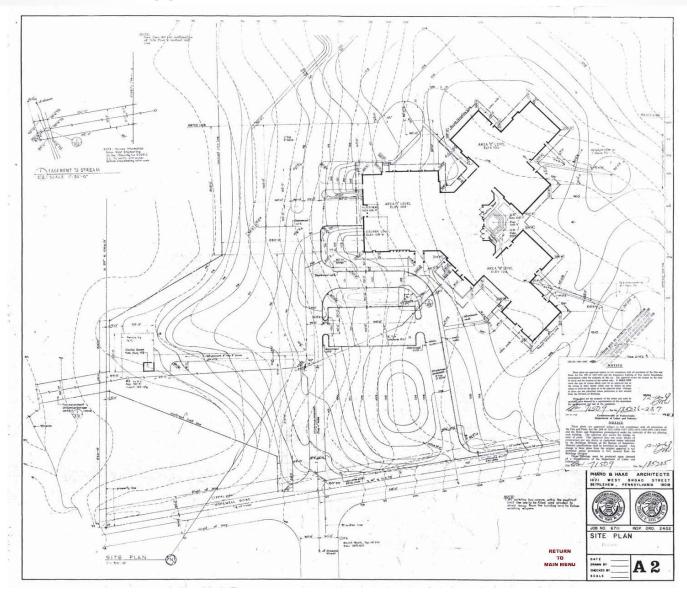


All reports are found on the district's website <u>Facilities Committee Agendas and Minutes</u>

Lower Milford Site Plan



Hopewell Site Plan



Liberty Bell Site Plan



Firms Considered for Life Cost Analysis

Barry Isett & Associates –

- √ 85 South Route 100, Allentown, PA 18106
- √ Familiar with SLSD
- ✓ Good working relationship

Gilbert Architects Inc. –

- √ 626 N Charlotte St., Lancaster, PA 17603
- ✓ Reputable school architectural firm
- ✓ Outsourced engineering
- ✓ Construction Motivation may skew findings

D'Huy Engineering Inc.—

- ✓ 1 E. Broad Street, Bethlehem, PA 18018
- ✓ Active and familiar with school construction
- ✓ Proposal late after numerous requests

Lower Milford 10 Year Capital Costs

System	Cost	Year
Roof & Downspouts	\$250,000.00	2014
Masonry Repairs	\$77,500.00	2014
Concrete Sidewalks	\$25,500.00	2015
Asphalt Paving	\$320,750.00	2015
Restrooms (1950)	\$145,500.00	2016
ADA Upgrades	\$445,000.00	2016
Cabinets	\$68,750.00	2017
Kitchen (1950)	\$225,000.00	2018
Electrical Upgrades	\$308,750.00	2019
New Well	\$20,000.00	2020
Waste Water Plant	\$795,000.00	2021
Contingency	\$385,000.00	

Hopewell 10 Year Capital Cost

System	Cost	Priority
Electrical System	\$2,310,000.00	1
Generator	\$97,000.00	1
HVAC	\$2,536,000.00	1
Fire Protection	\$91,000.00	1
Asphalt	\$369,000.00	2
Concrete	\$25,500.00	2
Cabinets	\$43,750.00	3
Kitchen	\$385,000.00	4
Restrooms	\$144,500.00	4
ADA Restroom	\$539,250.00	4
Contingency	\$975,000	

Potential Costs for Hopewell

Roof Deck

- 1996 snow load damaged roof
- Engineering and structural support completed at that time
- Isett suspects detailed review may be required
- Costs could approach \$3,700,000

Plumbing in Masonry Walls

- All supply plumbing runs through masonry walls
- Masonry Pipe chases would be required
- Finished of tile could be an issue not included in price.
- Costs without finishes \$100,000

Floor Demo and Patch for Sub-slab Sewer Pipes

- All sewer pipes are below concrete slab
- Life expectancy of cast iron pipes is 50 years
- Finished of tile could be an issue not included in price.
- Costs without finishes is \$200,000

Floor Replacement

- Flooring will require replacement
- Classrooms have low levels of asbestos in floor tile
- Average flooring with demo cost \$10.50 to \$20 per square foot
- Cost \$500,000 to \$1 million.

Demographic Firms Considered for Study

- Dejong-Healy Future Think
 - Selected for study Excellent references and experience in Pennsylvania
- Thomas Comitta Associates, Inc.
 - Runner-up Excellent reference Limited School Exp.
- Pennsylvania Economy League
 - Performed prior study for SLSD Higher Cost & mixed references.
- Davis Demographics & Planning
 - California based Limited PA experience Focus on larger school districts
- Ingraham Dancu Associates, LLS
 - Performed prior study for SLSD Not interested but provided insight.
- Stewman Demographics
 - Pittsburgh based Firm not interested.
- Chris Briem
 - Studies reviewed Firm not interested.

Demographic Study Findings

Southern Lehigh School District

Historical Enrollment										
Grade	2003-04	2004-05	2005-06	2006-07	2007-08	2008-09	2009-10	2010-11	2011-12	2012-13
K	195	208	194	200	199	175	172	179	168	167
1	187	214	233	214	226	211	207	194	207	200
2	214	189	229	230	227	225	222	219	217	211
3	206	222	208	236	243	225	234	223	226	231
4	208	209	230	221	231	246	234	244	233	231
5	226	218	213	236	229	231	258	240	246	244
6	241	243	234	230	249	226	236	265	246	259
7	246	250	247	248	246	262	242	243	270	261
8	246	250	254	265	255	243	263	250	247	267
9	256	265	268	258	276	258	256	281	257	261
10	241	260	266	246	257	269	251	248	289	246
11	268	243	260	258	256	254	275	259	255	276
12	224	261	241	250	262	257	247	256	261	261
K - 12 Total	2,958	3,032	3,077	3,092	3,156	3,082	3,097	3,101	3,122	3,115

Source: Southern Lehigh School District

Southern Lehigh School District

Non-Public Enrollment Grade 2006-07 2007-08 2008-09 2009-10 2010-11 2011-12 2012-13

Source: Southern Lehigh School District

Southern Lehigh School District

	10000 04	0004.05	0000	DOOK OF	ol Enrollr	0000 00	0000 10	0010 11	0011 10	2012-13
Grade	2003-04	2004-05	2005-06	2006-07	2007-08	2008-09	2009-10	2010-11	2011-12	2012-13
K	0	1	1	1.	1	2	8	9	3	2
1	2	3	2	3	1	4	7	7	7	5
2	4	3	4	3	2	2	10	3	8	5
3	2	7	4	4	3	1	5	12	4	7
4	0	2	4	4	4	5	3	6	9	5
5	4	0	2	4	1	3	5	3	5	13
6	0	4		6	5	3	2	5	3	4
7	2	0	5	4	6	8	6	6	4	2
8	2	2	1	5	1	5	11	4	5	7
9	4	2	9	1	7	10	11	10	13	10
10	2	3	4	10	4	12	11	16	15	12
11	1	3	6	6	13	8	12	1.1	16	15
12	3	3	8	7	. 2	9	6	12	12	12
Grand Total	26	33	51	58	50	72	97	104	104	99

Source: Southern Lehigh School District